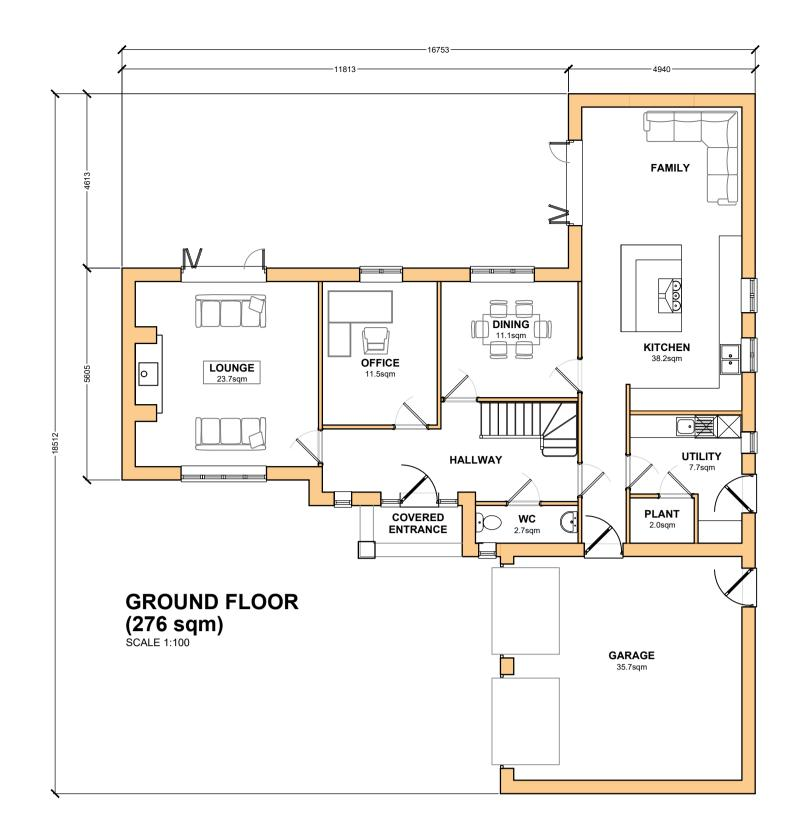
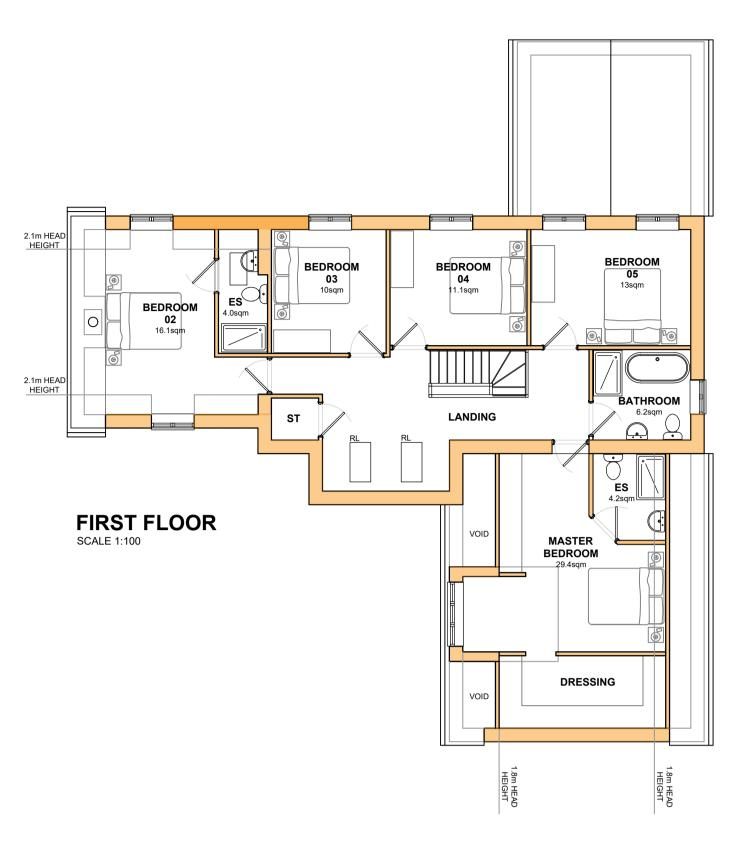
## PLOT 1

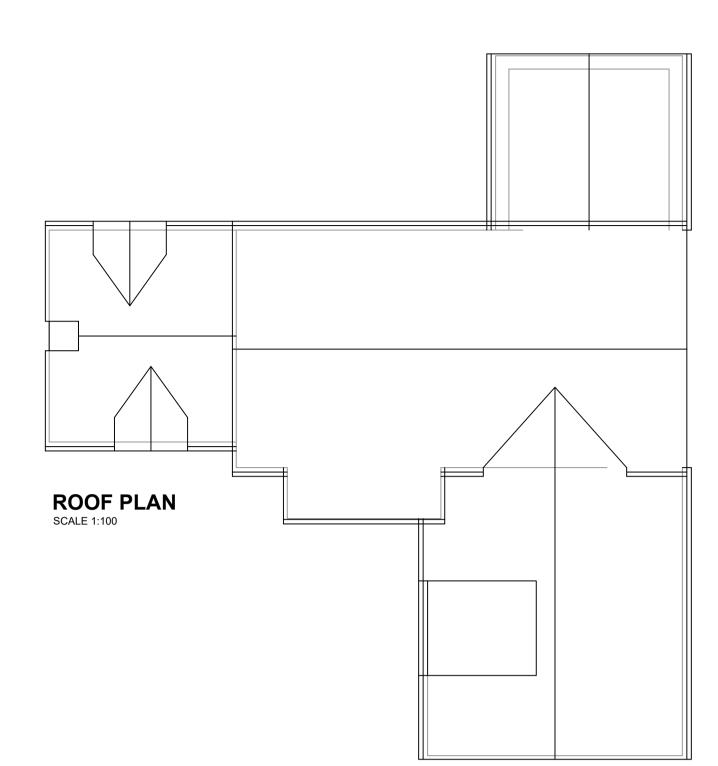












© 2023 Do not scale from this drawing. All dimensions to be checked on site by contractor/ manufacturer prior to construction and any discrepancies reported to Vertical Edge Design. Approval from Vertical Edge Design must be obtained prior to duplication or reproduction of the drawing or its contents. All rights reserved.
10mm
Actual Size.

EXTERNAL MATERIALS				
Roof tiles	Main roof Sandtoft Shire Pantile Colour - Natural Red			
	Entrance roof Natural roof slates Colour - grey			
Facing brickwork	Forterra Hampton Rural Blend			
External Cladding	Larch boarding with natural stain finish.			
Windows	UPVC Colour - cream			
Heads / cills	Reconstituted stone Colour - buff			
Dormer	Dormer cheeks in GRP Colour - grey			
Entrance doors	Composite Colour - grey			
Bifold doors	Aluminium Colour - powder coated grey.			

	PL2 PL1 rev:	03.03.23 02.02.23 date:	Window to family roo to south elevation. PLANNING APPLICAT description:		RCW RCW by:		
	NERTICALEDGE						
		CLIENT Regal Developers Ltd					
	ADDR		<u>opo.c</u>				
	Land to the rear of The Stables, Kirklington Road, Hockerton Southwell NG25 0PJ DRAWING Plot 1 - Plans, Elevations & Roof Plan As Proposed						
		STATUS PLANNING APPLICATION ISSUE					
	DATE	January 2	2023 SCALE	as shown at a	A1		
	ال. ال	OB No	DRAWING No	REVISION			
	VE	D727	03	PL2	2		
10m		VERTICAL EDGE DESIGN m: 07853 270155 e: info@verticaledgedesign.co.uk www.verticaledgedesign.co.uk					